#### **KUMBAKONAM - 612 001**

Affiliated to Bharathidasan University
DST - CURIE Sponsored Institution
IV Cycle of Accreditation







S

#### **CRITERION I - CURRICULAR ASPECTS**

## 1.4 Feedback System

## 1.4.2 Feedback Analysis Reports

2019 - 2020

- Students
- Alumni
- Teachers

#### GOVERNMENT COLLEGE FOR WOMEN (AUTONOMOUS) KUMBAKONAM

# INTERNAL QUALITY ASSURANCE CELL 2019-2020

#### SUBMITTED TO THE PRINCIPAL

The feedback collected from different stakeholders was analyzed and the analysis report has been submitted to you for your kind attention and further action.

Date:15.03.2020

**IQAC Co-Ordinator** 

Internal Quality Assurance Cell (IQAC)
Govt. College for Women (A)
Kumbakonam- 612 001









Estd. 1963

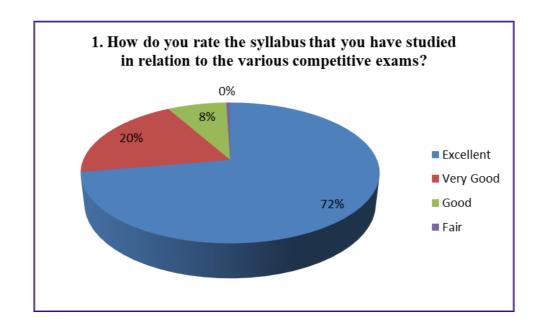


#### STUDENTS FEEDBACK REPORT

2019--2020

1. How do you rate the syllabus that you have studied in relation to the various competitive exams?

Attributes	Percentage of responses
Excellent	
	72%
Very Good	
-	20%
Good	8%
Fair	1%



#### **KUMBAKONAM - 612 001**





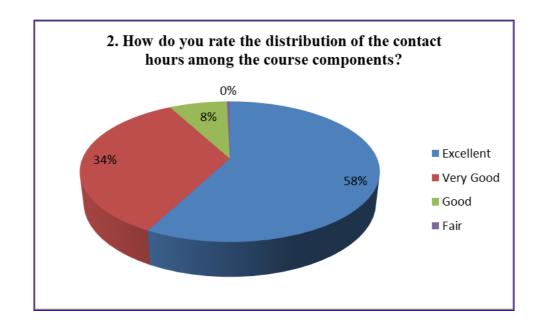
0435 - 2401391

Estd. 1963



2. How do you rate the distribution of the contact hours among the course components?

Attributes	Percentage of responses
Excellent	
	58%
Very Good	
	34%
Good	7%
Fair	0%









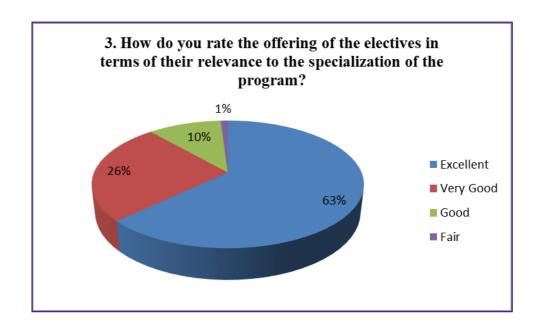
0435 - 2401391

Estd. 1963



3. How do you rate the offering of the electives in terms of their relevance to the specialization of the program?

Attributes	Percentage of responses
Excellent	
	63%
Very Good	
	26%
Good	
Good	10%
Fair	1%









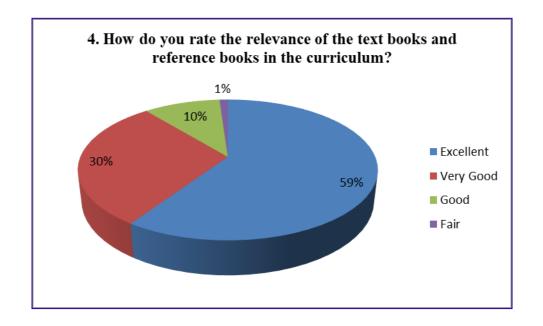
**6** 0435 – 2401391

Estd. 1963



4. How do you rate the relevance of the text books and reference books in the curriculum?

Attributes	Percentage of responses
Excellent	
	59%
Very Good	
	30%
Good	
Good	10%
Fair	
ran	1%



#### **KUMBAKONAM - 612 001**



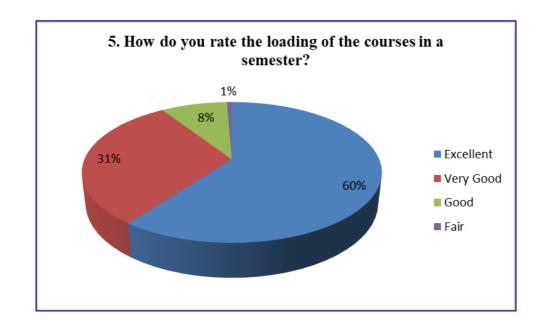


0435 - 2401391



#### 5. How do you rate the loading of the courses in a semester?

Attributes	Percentage of responses
Excellent	
	60%
Very Good	
	31%
Good	
Good	9%
Fair	
r an	1%



#### **KUMBAKONAM - 612 001**



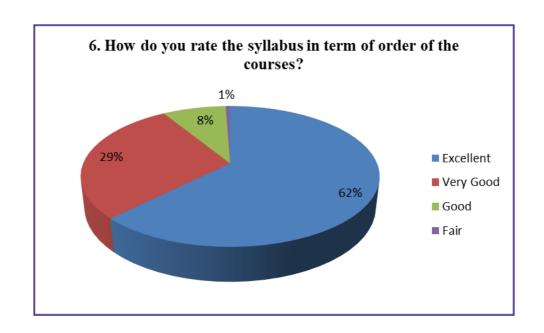


**6** 0435 – 2401391



#### 6. How do you rate the syllabus in term of order of the courses?

Attributes	Percentage of responses
Excellent	
	63%
Very Good	
	29%
Good	
Good	8%
Fair	
rair	1%



#### **KUMBAKONAM - 612 001**



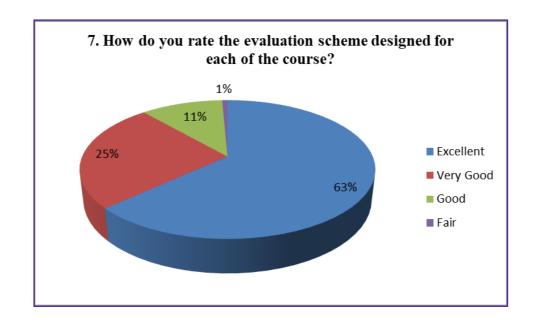


0435 - 2401391



#### 7. How do you rate the evaluation scheme designed for each of the course?

Attributes	Percentage of responses
Excellent	
	63%
Very Good	
	25%
Good	11%
Fair	1%



#### **KUMBAKONAM - 612 001**



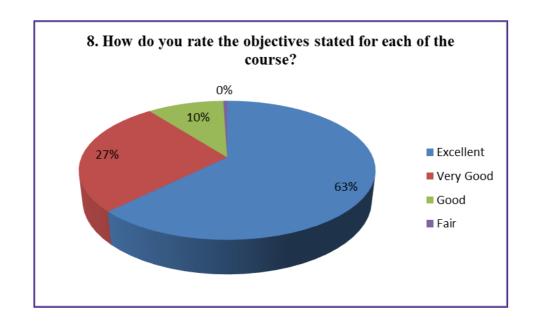


0435 - 2401391



8. How do you rate the objectives stated for each of the course?

Attributes	Percentage of responses
Excellent	
	63%
Very Good	
	27%
Good	
Good	10%
Fair	
T dii	1%



#### **KUMBAKONAM - 612 001**



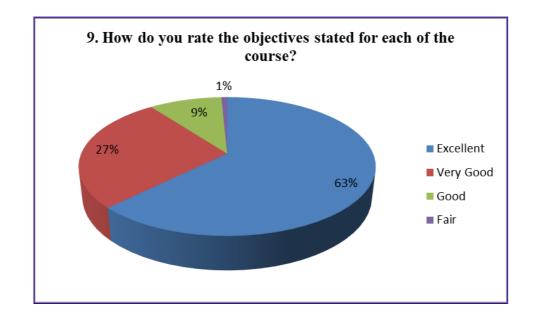


**6** 0435 – 2401391



9. Rate the correlation between the contents of the syllabus with Practicals.

Attributes	Percentage of responses
Excellent	
	63%
Very Good	
	27%
Good	
Good	9%
Fair	
ran	1%









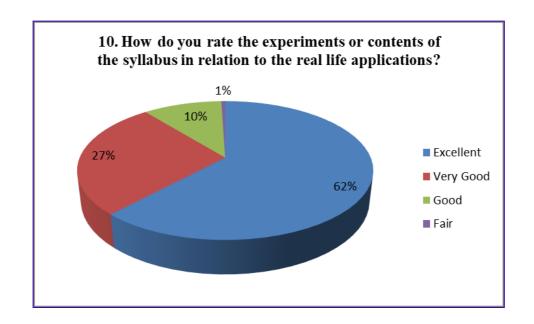
**4** 0435 – 2401391

Estd. 1963



10. How do you rate the experiments or contents of the syllabus in relation to the real life applications?

Attributes	Percentage of responses
Excellent	
	62%
Very Good	
	27%
Good	
Good	10%
Fair	
r all	1%









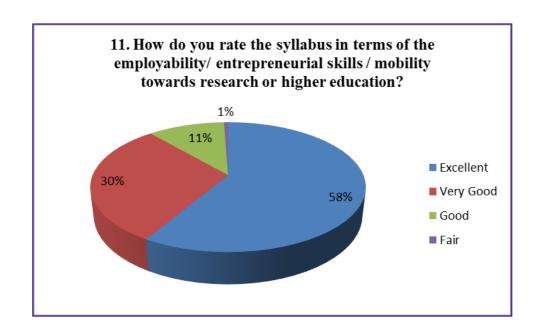
0435 - 2401391

Estd. 1963



11. How do you rate the syllabus in terms of the employability/ entrepreneurial skills / mobility towards research or higher education?

Attributes	Percentage of responses
Excellent	
	58%
Very Good	
	30%
Good	11%
Fair	1%









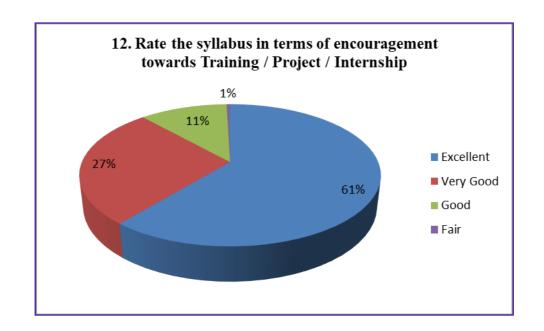
**4** 0435 – 2401391

Estd. 1963



12. Rate the syllabus in terms of encouragement towards Training / Project / Internship.

Attributes	Percentage of responses
Excellent	
	61%
Very Good	
•	27%
Good	
3000	11%
Fair	0%









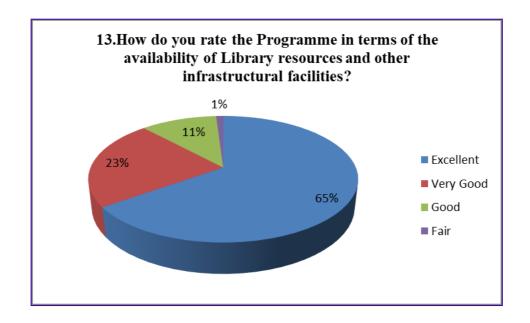
0435 - 2401391

Estd. 1963



13. How do you rate the Programme in terms of the availability of Library resources and other infrastructural facilities?

Attributes	Percentage of responses
Excellent	
	65%
Very Good	
	23%
Good	11%
Fair	1%









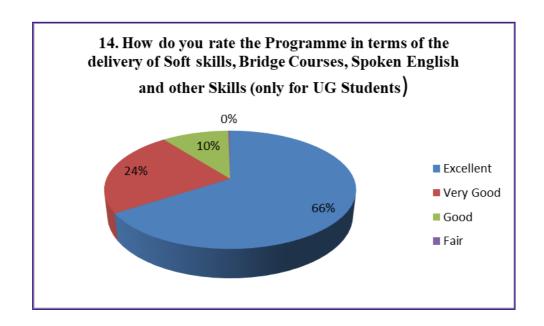
**4** 0435 – 2401391

Estd. 1963



14. How do you rate the Programme in terms of the delivery of Soft skills, Bridge Courses, Spoken English and other Skills (only for UG Students)

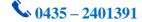
Attributes	Percentage of responses
Excellent	
	66%
Very Good	
	24%
Good	10%
Fair	0%



#### **KUMBAKONAM - 612 001**





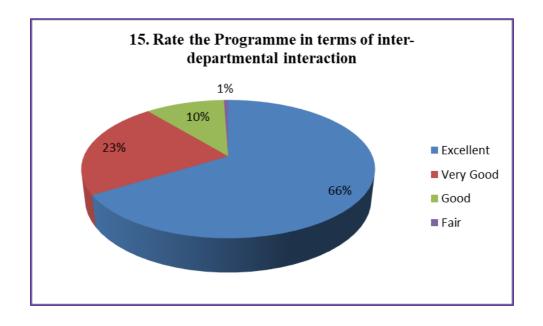




#### 15. Rate the Programme in terms of inter-departmental interaction

Estd. 1963

Attributes	Percentage of responses
Excellent	
	66%
Very Good	
	23%
Good	
Good	10%
Fair	
ran	1%



### **Suggestions**

• Request for more courses to enhance their subject-related Employability skills/Entrepreneur skills.

Co-ordinator Internal Quality Assurance Cell (IQAC) Govt. College for Women (A) Kumbakonam- 612 001







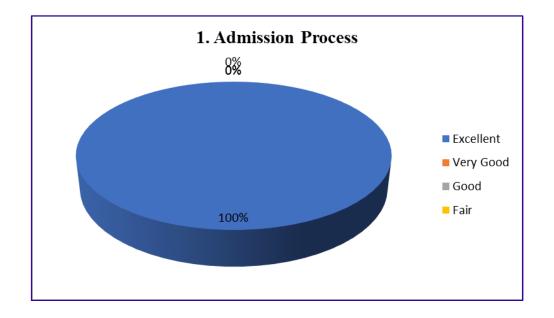




## ALUMNI FEEDBACK REPORT 2019-2020

#### 1. Admission Process

Attributes	Percentage of responses
Excellent	100%
Very Good	0%
Good	0%
Fair	0%



#### **KUMBAKONAM - 612 001**



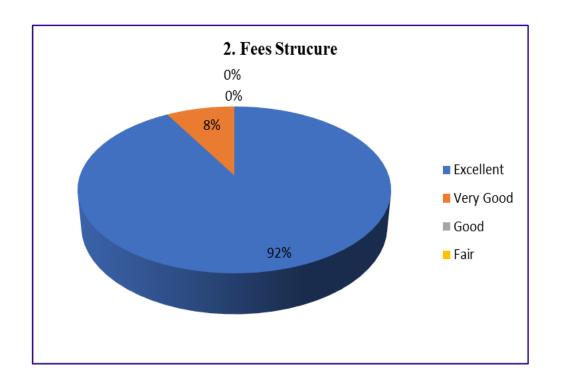


0435 - 2401391



#### 2. Fees Structure

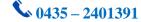
Attributes	Percentage of responses
Excellent	92%
Very Good	8%
Good	0%
Fair	0%



#### **KUMBAKONAM - 612 001**



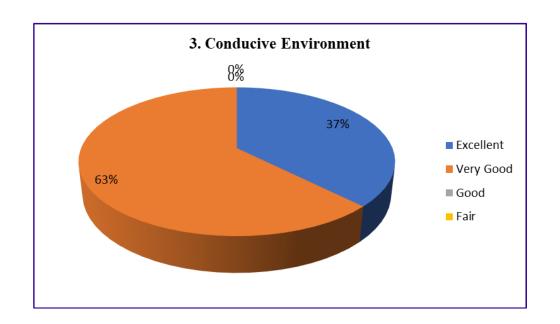






#### 3. Conducive Environment

Attributes	Percentage of responses
Excellent	37%
Very Good	63%
Good	0%
Fair	0%



#### **KUMBAKONAM - 612 001**



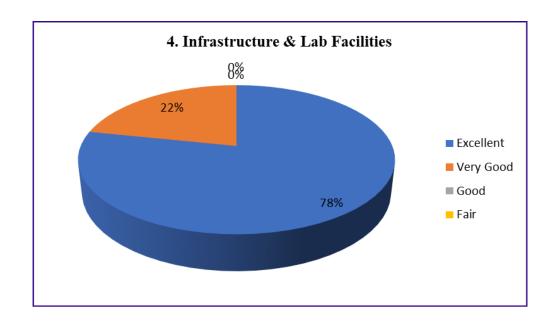


**4** 0435 – 2401391



#### 3. Infrastructure and Lab Facilities

Attributes	Percentage of responses
Excellent	78%
Very Good	22%
Good	0%
Fair	0%



#### **KUMBAKONAM - 612 001**



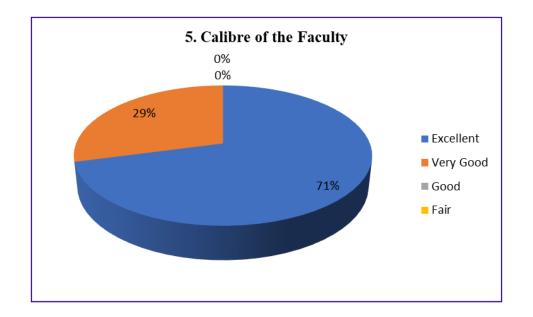






#### 5. Calibre of the Faculty

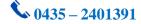
Attributes	Percentage of responses
Excellent	71%
Very Good	29%
Good	0%
Fair	0%



#### **KUMBAKONAM - 612 001**



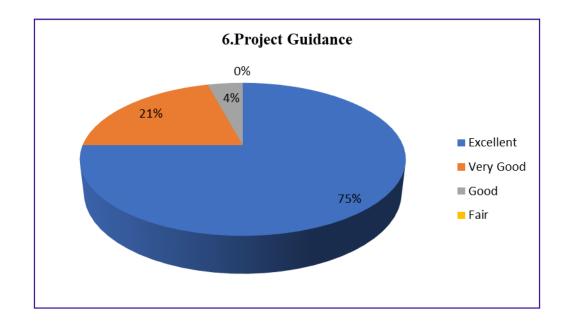






#### 6. Project Guidance


Attributes	Percentage of responses
Excellent	75%
Very Good	21%
Good	4%
Fair	0%



#### **KUMBAKONAM - 612 001**



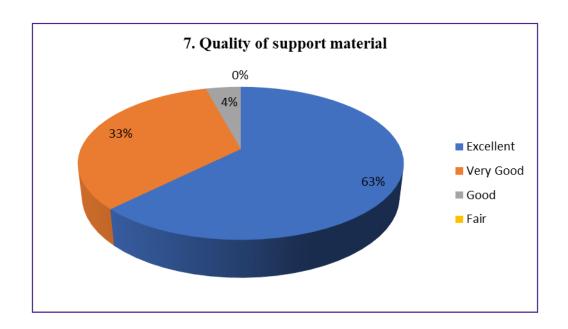






#### 7. Quality of support material

Attributes	Percentage of responses
Excellent	63%
Very Good	33%
Good	4%
Fair	0%



#### **KUMBAKONAM - 612 001**



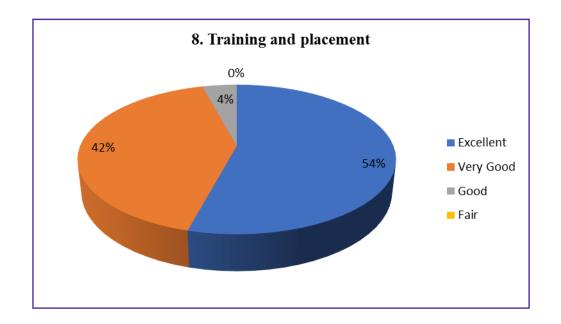






#### 8. Training and Placement

Attributes	Percentage of responses
Excellent	54%
Very Good	42%
Good	4%
Fair	0%



#### **KUMBAKONAM - 612 001**



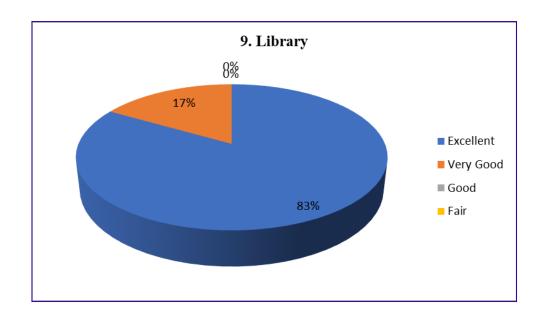


**4** 0435 – 2401391



#### 9. Library

Attributes	Percentage of responses
Excellent	83%
Very Good	17%
Good	0%
Fair	0%



#### **KUMBAKONAM - 612 001**



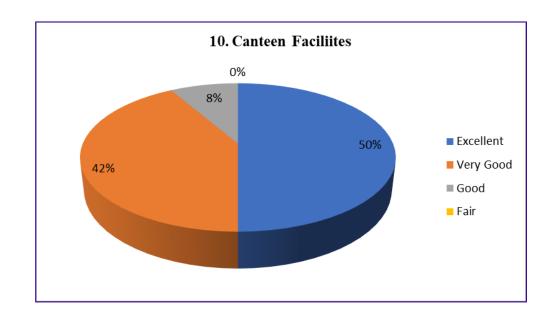






#### 10. Canteen facilities

Attributes	Percentage of responses
Excellent	50%
Very Good	42%
Good	8%
Fair	0%



#### **KUMBAKONAM - 612 001**



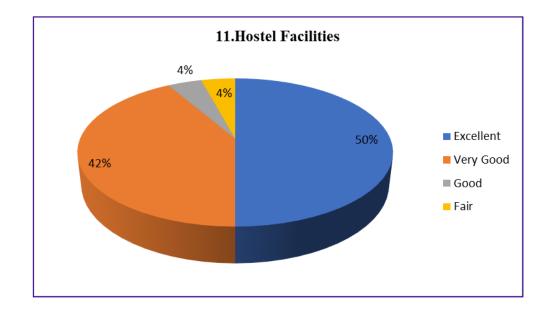


0435 - 2401391



#### 11. Hostel facilities

Attributes	Percentage of responses
Excellent	50%
Very Good	42%
Good	4%
Fair	4%



#### **KUMBAKONAM - 612 001**

Affiliated to Bharathidasan University
DST - CURIE Sponsored Institution
IV Cycle of Accreditation

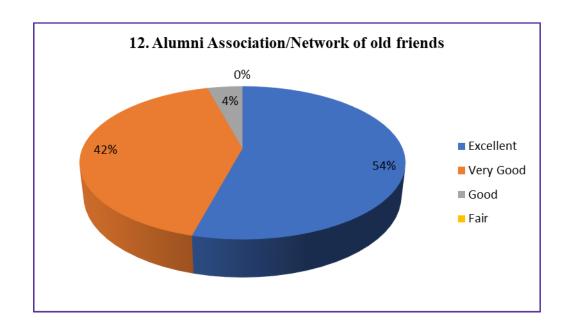






#### 12. Alumni Association/Network of old friends

Attributes	Percentage of responses
Excellent	54%
Very Good	42%
Good	4%
Fair	0%



#### **KUMBAKONAM - 612 001**





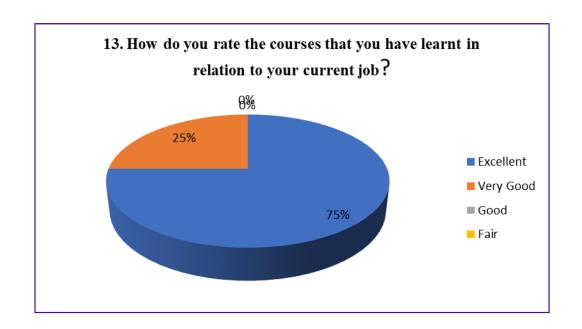
**6** 0435 – 2401391

Estd. 1963



#### 13. How do you rate the learning experience in terms of the relevance to the real-life application?

Attributes	Percentage of responses
Excellent	75%
Very Good	25%
Good	0%
Fair	0%



#### **KUMBAKONAM - 612 001**



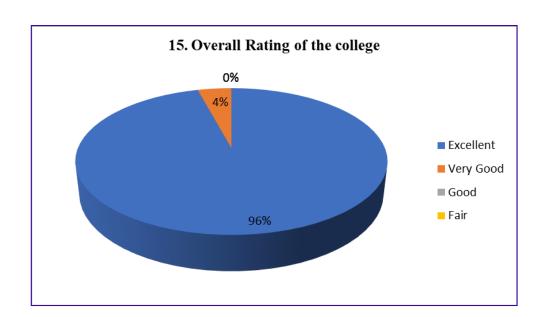


0435 - 2401391



14. Overall Rating of the College

Attributes	Percentage of responses
Excellent	96%
Very Good	4%
Good	0%
Fair	0%













#### **Suggestions**

- Courses for competitive examinations can be introduced.
- Syllabus for UPSC/SSC examinations can be incorporated into our curriculum.
- If contents from CSIR/NET/SET/TRB/ other Public Service Examinations are included in syllabus; it will be helpful for us.
- Please include Competitive Exam Coaching in our syllabus.
- Competitive Examination oriented coaching and teaching is required.

Co-ordinator Internal Quality Assurance Cell (IQAC) Govt. College for Women (A) Kumbakonam-612 001









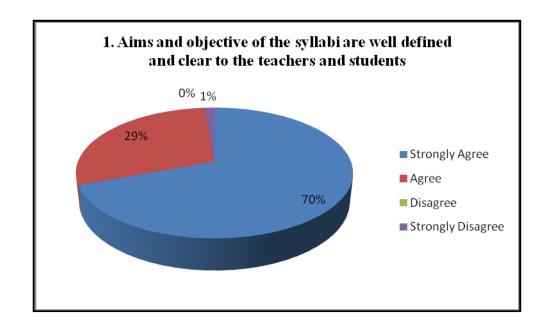
Estd. 1963



## **TEACHERS FEEDBACK REPORT2019 - 2020**

1. Aims and objective of the syllabi are well defined and clear to the teachers and students

Attributes	Percentage of responses
Strongly Agree	
	70%
Agree	
	29%
Disagree	
	0%
Strongly Disagree	
	1%



#### **KUMBAKONAM - 612 001**





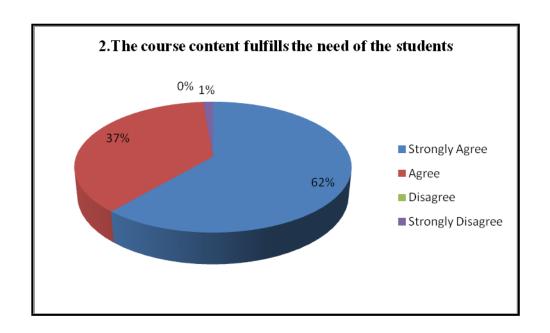
**4** 0435 – 2401391

Estd. 1963



#### 2. The course content fulfills the need of the students

Attributes	Percentage of responses
Strongly Agree	
	62%
Agree	
	37%
Disagree	
	0%
Strongly Disagree	
	1%



#### **KUMBAKONAM - 612 001**





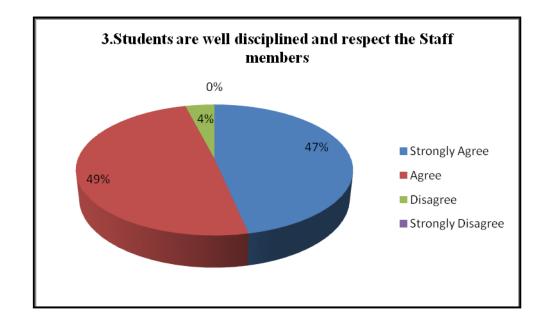


Estd. 1963



#### 3. Students are well disciplined and respect the Staff members

Attributes	Percentage of responses
Strongly Agree	
	47%
Agree	
	49%
Disagree	
	4%
Strongly Disagree	
	0%



#### **KUMBAKONAM - 612 001**





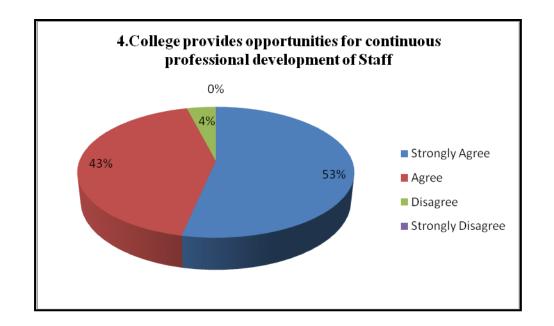
**3** 0435 – 2401391

Estd. 1963



#### 4. College provides opportunities for continuous professional development of Staff

Attributes	Percentage of responses
Strongly Agree	
	53%
Agree	
	43%
Disagree	
	4%
Strongly Disagree	
	0%



#### **KUMBAKONAM - 612 001**



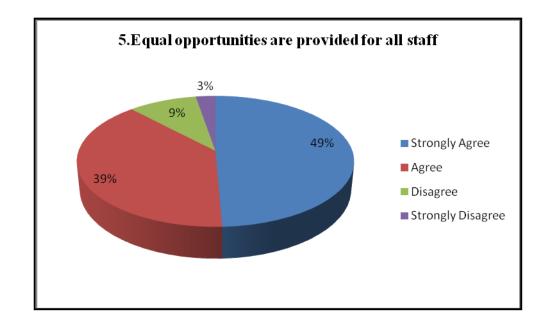






#### 5. Equal opportunities are provided for all staff

Attributes	Percentage of responses
Strongly Agree	
	49%
Agree	
	39%
Disagree	
	9%
Strongly Disagree	
	3%



#### **KUMBAKONAM - 612 001**





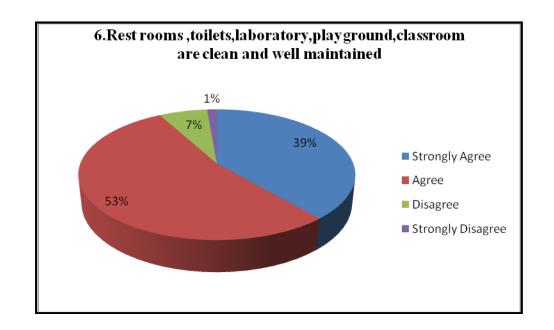


Estd. 1963



6. Rest rooms, toilets, laboratory, playground, classroom are clean and well maintained.

Attributes	Percentage of responses
Strongly Agree	
	39%
Agree	
	53%
Disagree	
	7%
Strongly Disagree	
	1%



#### **KUMBAKONAM - 612 001**



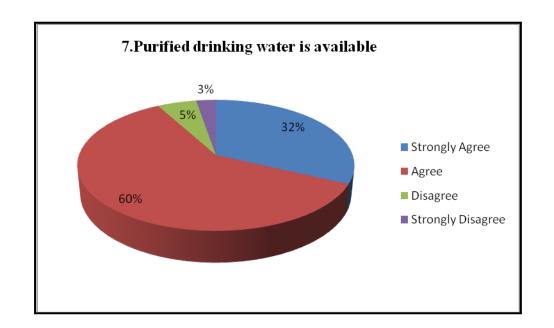






#### 7. Purified drinking water is available

Attributes	Percentage of responses
Strongly Agree	
	32%
Agree	
	60%
Disagree	
	5%
Strongly Disagree	
	3%



#### **KUMBAKONAM - 612 001**



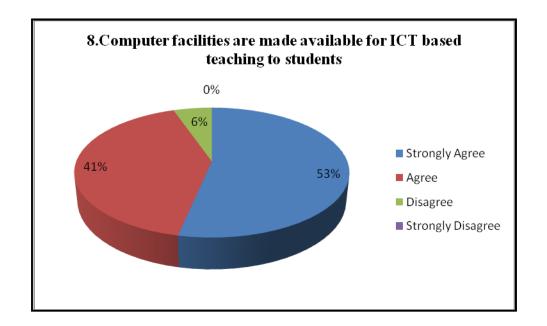






#### 8. Computer facilities are made available for ICT based teaching to students

Attributes	Percentage of responses
Strongly Agree	
	53%
Agree	
	41%
Disagree	
	5%
Strongly Disagree	
	0%



#### **KUMBAKONAM - 612 001**



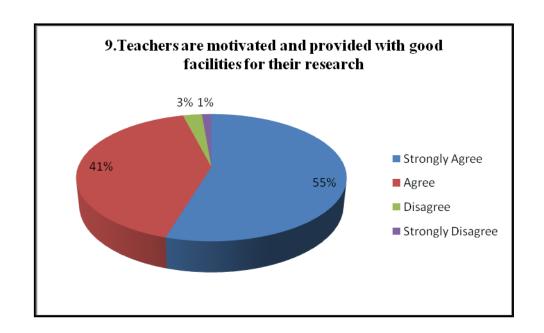


0435 - 2401391



#### 9. Teachers are motivated and provided with good facilities for their research

Attributes	Percentage of responses
Strongly Agree	
	55%
Agree	
	41%
Disagree	
	3%
Strongly Disagree	
	1%



#### **KUMBAKONAM - 612 001**



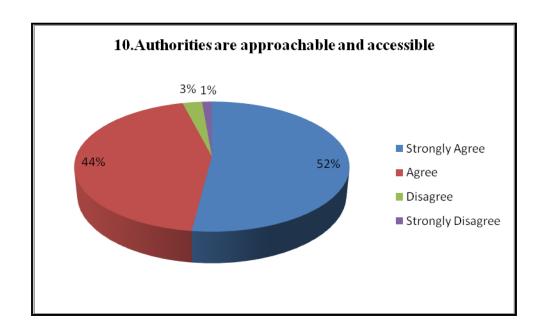






#### 10. Authorities are approachable and accessible

Attributes	Percentage of responses
Strongly Agree	
	52%
Agree	
	44%
Disagree	
	3%
Strongly Disagree	
	1%



#### **KUMBAKONAM - 612 001**



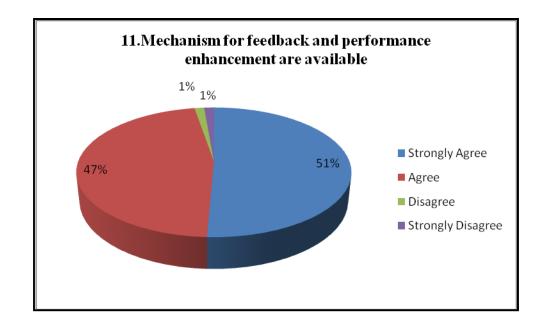






#### 11. Mechanism for feedback and performance enhancement is available

Attributes	Percentage of responses
Strongly Agree	51%
Agree	47%
Disagree	1%
Strongly Disagree	1%









**6** 0435 – 2401391



## **Suggestions**

• Internship must be introduced.

Estd. 1963

• Internship providers should be identified.

Co-ordinator
Internal Quality Assurance Cell (IQAC)
Govt. College for Women (A)
Kumbakonam-612 001